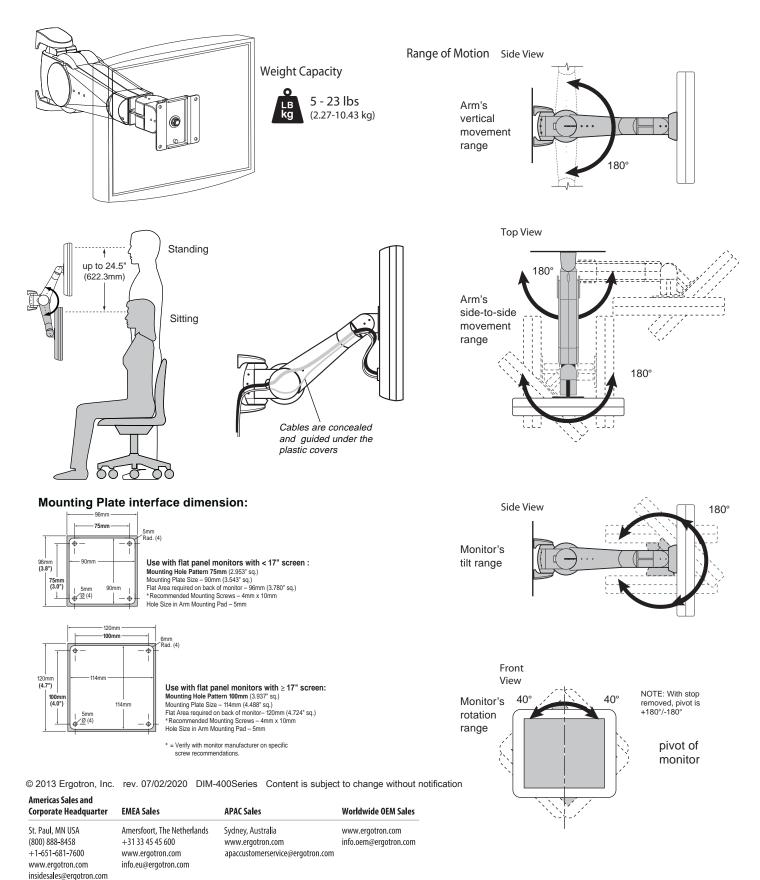
ergotron®

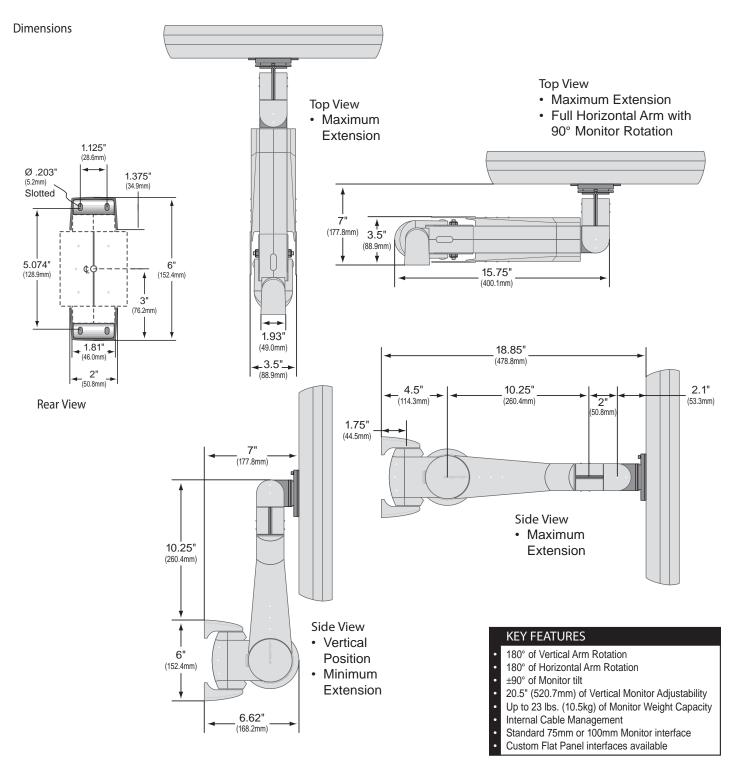
Dimensional & Range of Motion Illustrations

400 Series Wall Mount LCD Arm



ergotron®

400 Series Wall Mount LCD Arm



© 2013 Ergotron, Inc. rev. 07/02/2020 DIM-400Series Content is subject to change without notification

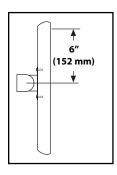
Americas Sales and Corporate Headquarter	EMEA Sales	APAC Sales	Worldwide OEM Sales
St. Paul, MN USA (800) 888-8458 +1-651-681-7600 www.ergotron.com insidesales@ergotron.com	Amersfoort, The Netherlands +31 33 45 45 600 www.ergotron.com info.eu@ergotron.com	Sydney, Australia www.ergotron.com apaccustomerservice@ergotron.com	www.ergotron.com info.oem@ergotron.com

ergotron®

400 Series Wall Mount LCD Arm

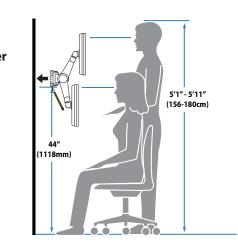
Mounting Height for Ergonomic Workstation

This mounting height is a recommendation for an ergonomic workstation that accommodates user heights of 5'1" - 5'11". If user heights are different than this, you should change mounting height to accommodate user heights. (Change mounting height one inch for every one inch difference in user heights).



insidesales@ergotron.com

Mounting height assumes there is a 6" (152 mm) distance between the center of your monitor mounting holes and the top of the screen. If your distance is smaller, you should increase mounting height accordingly, if your distance is larger, you should decrease your mounting height accordingly.



© 2013 Ergotron, Inc. rev. 07/02/2020 DIM-400Series Content is subject to change without notification

Americas Sales and Corporate Headquarter	EMEA Sales	APAC Sales	Worldwide OEM Sales
St. Paul, MN USA (800) 888-8458	Amersfoort, The Netherlands +31 33 45 45 600	Sydney, Australia www.ergotron.com	www.ergotron.com info.oem@ergotron.com
+1-651-681-7600 www.ergotron.com	www.ergotron.com info.eu@ergotron.com	apaccustomerservice@ergotron.com	