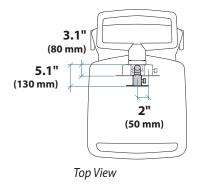
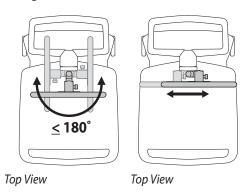
ergotron®

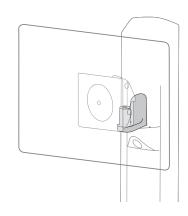
StyleView® LCD Pan Accessory

Dimensions

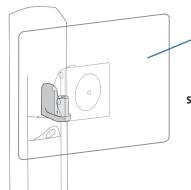


Range of Motion





Weight Capacity



Side View



With Independent LCD Lift: SV31/ SV42 LiFe: 6-10 lbs (2.7-4.5 kg) SV32/SV41: 6-15 lbs (2.7-6.8 kg) SV42 SLA: 5-14 lbs (2.3-6.4 kg)



Without Independent LCD Lift: SV31/SV42 LiFe: \leq 10 lbs (4.5 kg) SV32/SV32 LiFe/SV41/SV42 SLA: \leq 15 lbs (6.8 kg)

Only one drawer should be opened at a time.

SV31 Carts:

If the combined LCD and CPU weight is greater than 20 lbs (9 kg) then the CPU must be mounted to the rear of the cart using the Universal CPU Holder accessory (ordered separately).

SV32/SV41/SV42 LiFe Carts:

If the combined LCD and CPU weight is greater than 23 lbs (10.4 kg) then the CPU must be mounted to the rear of the cart using the Universal CPU Holder accessory (ordered separately).

SV42 SLA Carts:

If the combined LCD and CPU weight is greater than 27 lbs (12.2 kg) then the CPU must be mounted to the rear of the cart using the Universal CPU Holder accessory (ordered separately).

© 2013 Ergotron, Inc. rev. 08/26/2019 DIM-SVLCDPan Content is subject to change without notification

Americas Sales and Corporate Headquarter	EMEA Sales	APAC Sales	Worldwide OEM Sales
5t. Paul, MN USA (800) 888-8458 +1-651-681-7600 www.ergotron.com	Amersfoort, The Netherlands +31 33 45 45 600 www.ergotron.com info.eu@ergotron.com	Tokyo, Japan www.ergotron.com apaccustomerservice@ergotron.com	www.ergotron.com info.oem@ergotron.com